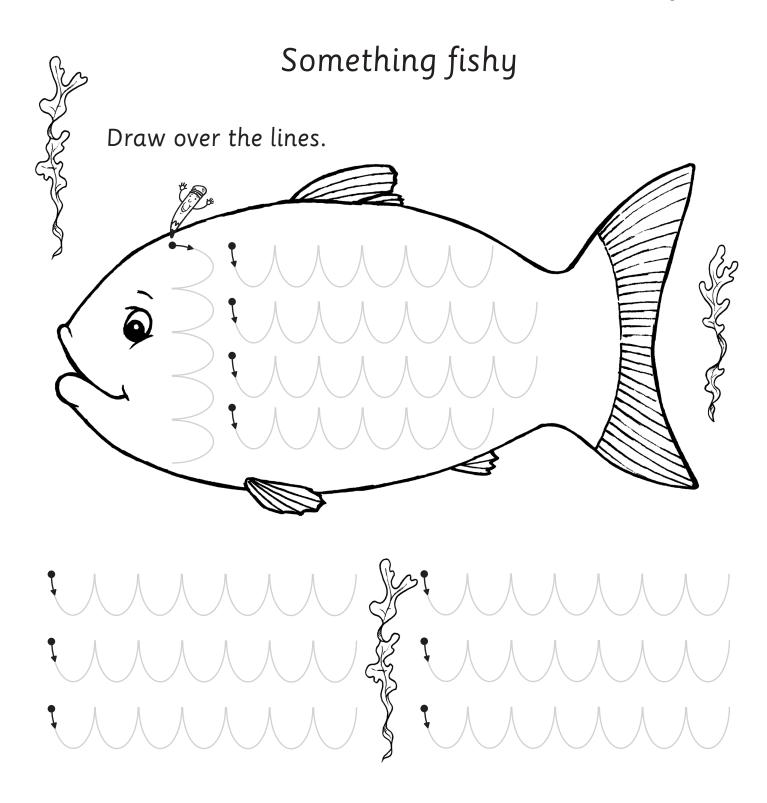
### Book 1

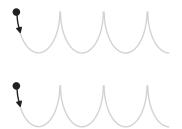
### Louis Fidge

Illustrated by Chris Hahner

20 Something fishy 21 Pencil patterns 22 Blowing bubbles 23 Pirate Pete 24 Ellie the elephant	21 22 23 24	Pencil patterns Blowing bubbles Pirate Pete Ellie the elephant
IFC Teacher's notes IBC Teacher's notes continued	IFC	Teacher's notes



### Finish the patterns.





### Book 2

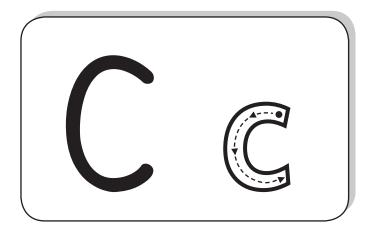
### Louis Fidge

Illustrated by Chris Hahner

	1	Lower case letters i and l
	2	Lower case letters t and j
	3	Lower case letters f and k
	4	Lower case letters u and y
	5	Lower case letters r and n
	6	Lower case letters h and b
	7	Lower case letters m and p
	8	Lower case letters c and g
	9	Lower case letters a and d
	10	Lower case letters o and q
	11	Lower case letters s and e
	12	Lower case letters v and w
	13	Lower case letters z and x
	14	Lower case letters (revision)
	15	Capital letters I, J, L and V
	16	Capital letters S, Z, C and O
	17	Capital letters G, U and W
	18	Capital letters N, T and X
	19	Capital letters M, Y, B and D
	20	Capital letters P, Q and R
	21	Capital letters F, E and A
	22	Capital letters H and K
	23	Capital letters revision
	24	Handwriting guidelines
	25	Pupils progress sheet
	IFC	
	IBC	Teacher's notes continued
1		

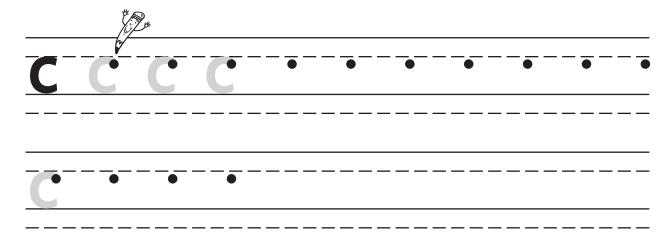
Name \_\_\_\_\_


Lower case letters c and g



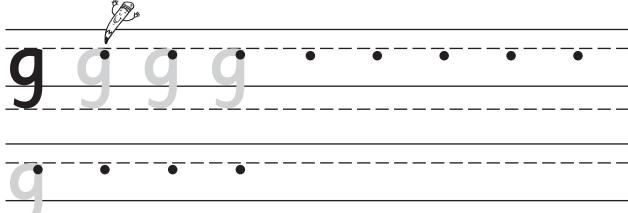


cat









#### Book 3

### Louis Fidge

### Illustrated by Chris Hahner

1	Alphabet revision
2 3	Alphabet revision
4	My paintbox Clothes
5	
	Parts of the body
6 7	Making new words
8	How many?
9	A counting rhyme
10	People's jobs Things I can do
11	Things I can do School signs
12	_
13	Months of the year The senses
14	
	Jelly on the plate
15	Party food Wild animals
16	Wild animals
17	The elephant
18	Rhyming words
19	Opposites
20	New shoes
21	Going places
22	My diary
23	The snake
24	Handwriting guidelines
25	Pupil's progress sheet
IFC	
IBC	Teacher's notes continued

Name:		

### Clothes

Copy and write.

SOCKS	Skirt	i-shirt
coat	shoes	trousers
		Ew Will
<u>cap</u>	scarf	gloves

#### Book 4

### Louis Fidge

### Illustrated by Chris Hahner

1	Introducing joined writing
2 3	Introducing the first join
3	Practising the first join (1)
4	Practising the first join (2)
5	Practising the first join (3)
6	Practising the first join (4)
7	Introducing the second join
8	Practising the second join (1)
9	Practising the second join (2)
10	Practising the second join (3)
11	Practising the second join (4)
12	Introducing the third join
13	Practising the third join (1)
14	Practising the third join (2)
15	Practising the third join (3)
16	Practising the third join (4)
17	Introducing the fourth join
18	Practising the fourth join (1)
19	Practising the fourth join (2)
20	Practising the fourth join (3)
21	Practising the fourth join (4)
22	Break letters
23	Capital letters
24	Handwriting guidelines
25	Pupil's progress sheet
IFC	Teacher's notes
IBC	Teacher's notes continued

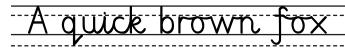
Name:			

This sentence contains every letter of the alphabet. It is written in **unjoined writing**.

## A quick brown fox


jumps over the lazy dog


This is written in **joined writing**. What differences can you see?



jumps over the lazy dog

Practise the new f and k shapes.





<u> </u>			•							•
		 	•							
<u>k</u> k	<u> R</u>	 		 	 	 	 	 	 	

#### Book 5

### Louis Fidge

### Illustrated by Chris Hahner

1 2 3	The first join (revision 1) The first join (revision 2)
3	The second join (revision 1)
4	The second join (revision 2)
5	The third join (revision 1)
6	The third join (revision 2)
7	The fourth join (revision 1)
8	The fourth join (revision 2)
9	Break letters (revision)
10	Practising tricky letter joins
11	Practising writing diaries
12	Practising writing invitations
13	Practising writing play scripts
14	Practising writing recounts
15	Practising writing instructions
16	Practising writing story beginnings
17	Practising writing alphabetically-arranged texts
18	Practising writing descriptions
19	Practising writing information texts
20	Practising writing list poems
21	Practising writing limericks
22	Practising writing charts
23	Practising writing epitaphs
24	Handwriting guidelines
25	Pupil's progress sheet
	Teacher's notes
IBC	Teacher's notes continued

Name:			

Remember! There are four basic joins. Most words on this page contain the first join.

Copy and write.

