Magnets Possible marks 3 Which parts of a magnet are called poles? Ring the right answer. 01 the edges the sides the ends 1 mark Tick the magnets that will move towards each other. Ν S Ν Ν north to south north to north S S S Ν south to south south to north 1 mark



John put a bar magnet on his toy lorry. He then held another bar magnet at the back of the lorry.

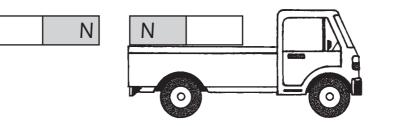


Q3

1 mark

Total

Draw an arrow above the toy lorry to show which way it moves when the magnet is put behind it.





2

3

Magnets

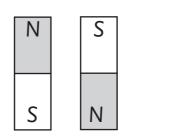
Underline the two things that can happen when the ends of two bar magnets are put together.

They can push each other away.

They can change colour.

They can get warmer.

They can come together.

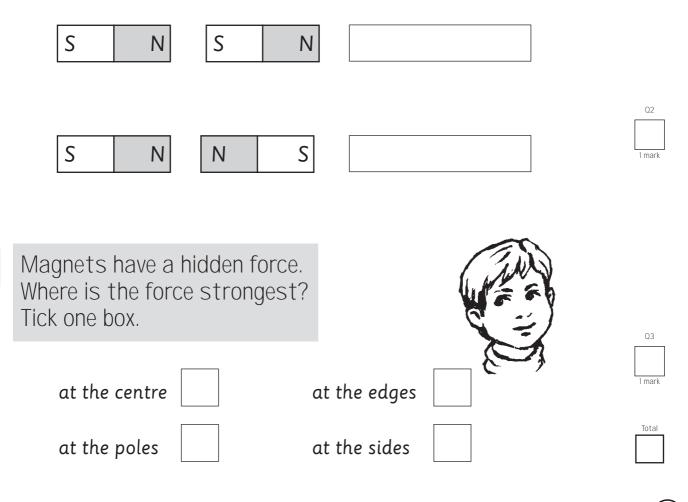




Possible marks 3

Lisa puts four magnets on a table in the way shown below.

What do you think will happen? Write either attract or repel in the box next to each drawing.



Permission is given to the purchasing school only to photocopy this page. This material is not copyright free.

